

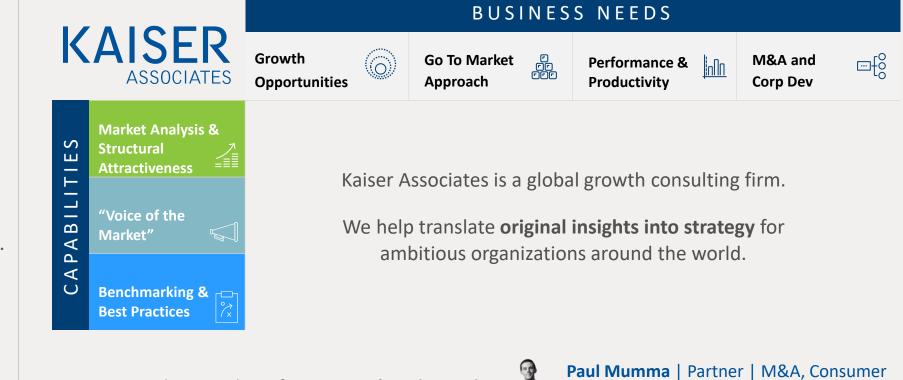
US RETAIL AUTOMOTIVE

2024 Market Outlook Report Mid Year Update

Introduction to the Market Outlook Report: The Dave Cantin Group partners with Kaiser Associates to take a 360° look at the trends that matter in the U.S. auto market

Dave Cantin Group **(**)

The Dave Cantin Group is a leading Automotive M&A advisory company with access to specific informed transactional and market data. Through a partnership with Kaiser Associates DCG can provide deeper data sets to allow **automotive leaders and influencers to make smarter decisions** in a continuously changing environment.



Our research team drew from Kaiser's Industrial Goods, Consumer, Supply Chain, and M&A practices. For further information, please contact:

Paul Mumma | Partner | M&A, Consumer pmumma@kaiserassociates.com



Ali Cumber | Partner | Industrial, Supply Chain acumber@kaiserassociates.com



Checking in on the state of U.S. retail automotive at the midpoint of 2024

The U.S. automotive industry has had an **exceptional last few years** and started 2024 on a path back to a "new normal." For our 2024 Market Outlook Report, Kaiser Associates attempted to capture the state of the industry at the start of the year (from the perspective of manufacturers, dealerships and consumers) and found **seven forces** that were top of mind & shaping the industry.

At the **midpoint of 2024, we wanted to check back in** and assess what has changed, what remains top of mind, and how industry participants are operating in the current environment. For this update, we're focusing **primarily on the dealerships**, because this is where the industry intersects on a daily basis.

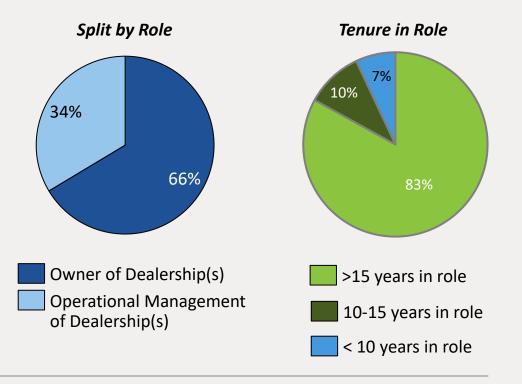
To inform our mid-year update, we drew from conversations with industry players, deep secondary research, informed opinions from the DCG team as well as a **dealer sentiment survey** completed at the start of July that captures the pulse of dealership owners and managers around the country. We are grateful to everyone who participated in the survey, and look forward to capturing your feedback again next year.

As always, we hope this update is informative and useful.

- The Kaiser Associates Market Outlook Report Research Team

U.S. Dealership Owner Survey (Q2 2024)

Our July 2024 U.S. Dealer survey collected responses from owners & managers of dealerships across the U.S. More than 90% of respondents have been in the industry for > 10 years.





Checking on 2024's key themes: Halfway through the year, the 7 forces we saw at the start of 2024 continue to shape the industry

The 7 Themes to Watch in '24	What's happened at the midpoint of the year?	Impact on Dealerships?
EVs	2024 has seen the beginning of clarity for the industry. There are emerging winners (e.g., Rivian, Vinfast) and losers (Fisker), Tesla is in a better position than it may appear despite Q2 earnings and we're seeing signs that EV may be the growth driver the industry was hoping for.	
Dealership Performance	Retail auto dealerships are "back to the grind" as the COVID effect wears off. "Mom and pop" owners have to work harder to compete as larger dealerships invest in performance.	More challenges
M&A Trends & Forecast	2024 continues to be a very active year for M&A, but valuations are moving lower and it's a buyer's market. The risks of waiting to sell are greater in 2024 than in recent years.	
OEMs & Supply Chain	Supply chains have held up against headwinds in 2024 – but this is a problem for dealers as inventory piles up. We believe inventory levels will be at 2019 levels by the end of the year.	More challenges
Politics & Regulation	2024 is even more politically volatile than we had predicted. We think election developments and Supreme Court decisions are likely going to be positive for the U.S. auto industry.	More opportunity
Consumer Trends	Consumers have hit a limit when it comes to ability to pay top dollar for cars. A big question is whether falling rates (when, not if) will be enough to change that.	
Macroeconomics	Interest rates were the primary concern at the start of the year, and are the top concern at the midpoint as well. Dealers have to make hard choices to prioritize in a tough environment.	No Change

EV Trends: The first half of 2024 has seen high-profile OEM bankruptcies, major production misses, and continued cooling of consumer demand for BEVs

Start of Year Perspective	What's Happened Since?	DCG's Retail Automotive Takeaways
EV demand stagnates despite subsidies OEMs reflect varying	 Winners and losers: EV OEMs are seeing shakeups: Winners: Rivian announced a JV with Volkswagen in June (joint effort to leverage Rivian's software development for Rivian and VW autos). Vinfast announced 12 new U.S. dealers (bringing U.S. total to 18). Loser: After failing to secure a lifeline 	• EVs will be just fine. The "disappointing" performance of the EV sector was based on absurd expectations created by manufacturers and hyped in the media. EV adoption is progressing at a pace similar to other consumer products: launch, hype, early adopters - ther consumers dictate the long-term position for the product in the industry.
attitudes in EV production strategy	investment from an unnamed automaker in February, and consistent challenges hitting production targets, Fisker filed for bankruptcy protection in June. U.S. dealership impact will be limited (only 15 locations).	 The year 2024 has been an incredible year of clarity for EVs. Here's how the segment is settling into its place: EV are now a critical (and growing) part of the product mix (GM +50%, Ford + 61%) but EVs are not a one-size-fits-all solution (and won't be for many decades).
Chinese OEM entrance not likely until 2025	• Tesla sales fall despite price cuts: global sales fell for the second quarter in a row in Q2 despite price cuts and low-interest financing; volume fell almost 5% YoY.	• The franchise dealer model is the rule for carmakers (see VinFast), despite exceptions like Tesla.
EV pricing has potential to become increasingly competitive	 Hybrid interest remains largely unaffected by BEV struggles: Kaiser's Q2 dealer survey indicates that the share of new vehicle revenue from hybrid vehicles (HEV) has grown moderately year over year while 	 Traditional manufacturers are realizing it's better to "buy than build" and startups realize they don't have the financing and infrastructure to compete. Look for more investments/acquisitions like VW's in Rivian. Don't bet against Tesla; watch what Toyota is doing.



EV Trends: Customer interest and economics continue to slow EV adoption – but ~40% of dealerships are willingly prioritizing HEV/BEV for diversification benefits & access to credits

6%

32%

18%

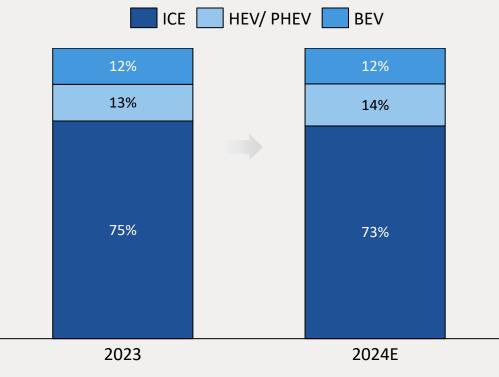
43%

HEV/

PHEV

Who's Selling ICE, BEV, or HEV?

Q: What percentage of your dealership(s) new vehicle sales were each of the following engine types in 2023 and 2024?



Since last year, **dealers are reporting that BEVs / HEVs have taken roughly 2% points of unit share** – but **most of that gain is coming from hybrids**, not battery electric.

Why Prioritize BEV/HEV Models (Or Not)?

Q: How would you define the sale of HEVs/ PHEVs/ BEVs as they relate to your dealership(s) business?

Dealers who prioritize BEV/HEV sales are doing so primarily to diversify their portfolio (most common reason) and to access tax credits and incentives (second most common reason).

 Dealers who do <u>not</u> prioritize BEV/HEV sales believe that customers are not actually
 interested in environmental standards (most common) and find BEV/HEV price points unattractive (second most common).

We prioritize selling them

5%

34%

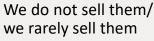
23%

38%

BEV

We will gladly sell them if a customer indicates interest

We will sell them only if a customer indicates a strong preference



Dealership Performance Trends: Dealerships are seeing solid results in 2024 to date ... but they have to "work harder for it;" expectations are cautiously optimistic for the rest of the year

Start of Year Perspective

Higher dealership margins offsetting declining volume

Parts and service likely to become the "golden egg"

Consumers are actively exploring deals at multiple dealerships

Dealers have to make a bet on the best path forward in 2024

What's Happened Since?

- **Profitability expectations are not evenly distributed:** At the midpoint of the year, dealerships are expecting a <u>slight decline in profitability</u> in 2024 vs 2023 – but still expect profitability to <u>beat pre-COVID averages.</u>
 - Profitability expectations are correlated with dealership scale: The <u>largest dealerships are the</u> <u>most bullish:</u> 33% of dealers with > \$150M revenue expect profitability will remain higher than pre-COVID levels (only 11% believe profitability will settle below pre-COVID levels).
 - <u>Smaller dealers are facing more headwinds</u>: ~65% of dealers with revenue <\$50M expect profitability will settle below pre-COVID levels and if so, they expect these margins will be harder to maintain.
- As expected, ancillary services are increasingly top of mind for dealerships looking to stand out: Parts and Service and Finance and Insurance are viewed as increasingly important (for 85% and 75% of surveyed dealers, respectively).

- The automotive industry is back to the pre-Covid grind, and dealerships aren't immune to the more challenging environment.
- The "easy money" is over: large, hands-on operators have staffed teams that are managing every aspect of dealer operations, positioning them to maintain profit margins in 2024. Owner operators need to be hands-on to stay in the game.
- Significant dealer consolidation over the past three years, and more readily available data, has shifted power away from small dealerships to larger, more sophisticated dealer organizations.
- 2024 will be the tipping point for smaller "mom and pop" dealerships, many of which will struggle to compete and maintain profitability leading them to make some tough choices.



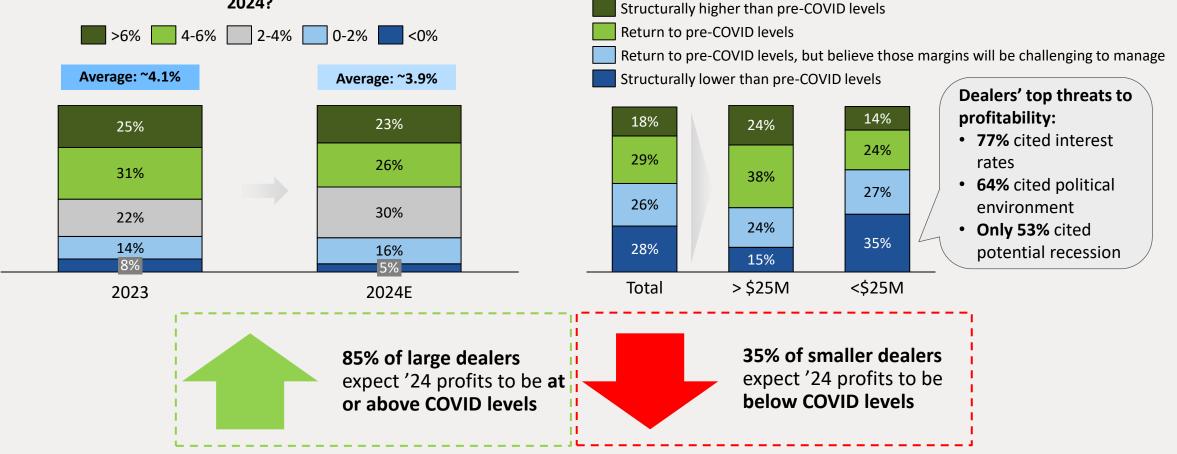
Dealership Sentiment: Even while expecting '24 profitability to slip slightly vs '23, dealer sentiment is generally upbeat when it comes to maintaining profitability at or above pre-COVID levels

Profitability Overview and Outlook

Q: Which of the following statements best describes your outlook

towards profitability for your dealership(s)?

Q: What was the pre-tax profit margin of your dealership(s) in 2023? What do you expect the pre-tax profit margin it to be in 2024?

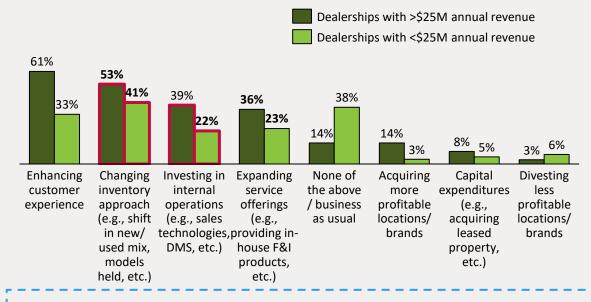


8 KAISER Q2 2024 ASSOCIATES **Performance Management:** Dealerships are slightly more focused on profitability than revenue growth; larger dealerships are looking at internal ops as carefully as they are customer experience

Dealership Profitability and Revenue Growth Measures

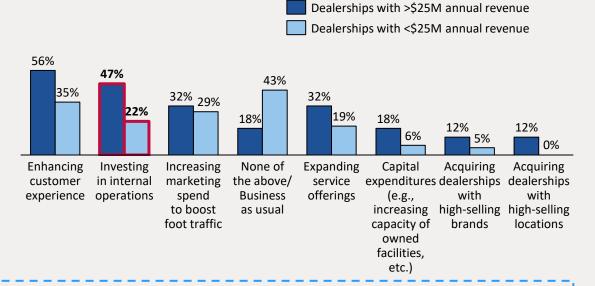
Profitability Growth Measures

Q: Which of the following strategies will your dealership(s) employ to improve or maintain profitability in the coming year? (select all that apply)



Revenue Growth Measures

Q: Which of the following strategies will your dealership(s) employ to drive revenue growth in the coming year? (select all that apply)

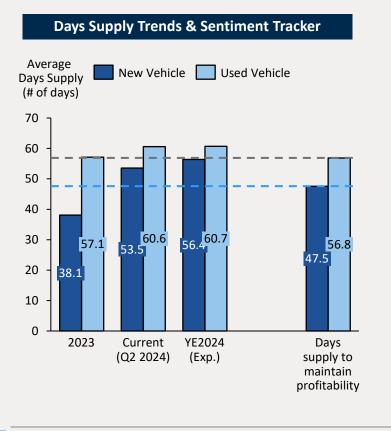


- Internal operational improvements are the focus for ambitious dealers: inventory management, investment in tech (DMS, sales tech) are top of mind, more so than marketing spend
- The importance of investment in robust tech is proving to be especially critical: June's CDK cyber-attack (in which 15k dealerships were significantly affected & most deals halted) demonstrated how reliant dealerships are on strong tech partners

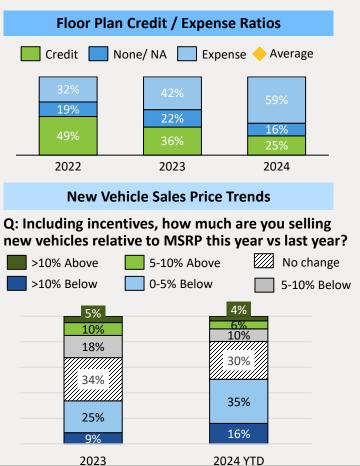
Inventory Management: Combination of high rates and slowing consumer demand is driving up inventory levels, and dealership financing towards floorplan expenses

Dealership Inventory Management Trends

Q: What are your days' supply at your dealership(s) in 2023/ Q2 2024, and expectations for YE 2024? Q: What days' supply does your dealership(s) need to comfortably maintain profitability?

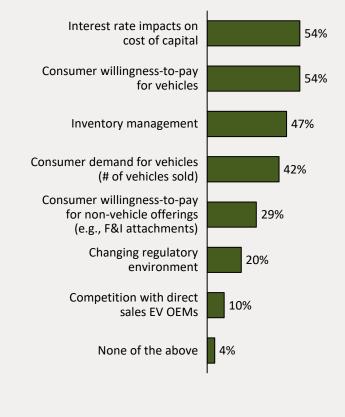


Q: What was your floorplan credit / expense PVR in 2022, 2023, and 2024?



Dealership Operation Concerns

Q: Which dealership-specific factors do you believe will pose a significant challenge to your dealership(s) profitability in 2024? (select all that apply)



M&A Trends and Forecast: The M&A landscape has been active and buyer/seller interest remains strong, but valuation expectations are still up in the air

Start of Year Perspective

M&A activity to remain elevated vs pre-COVID levels

Dealership profitability remains elevated above pre-pandemic levels

Diversification into 3 adjacent vehicle types is picking up

Franchise valuation 4 multiples should remain stable

What's Happened Since?

- **Strong M&A volume to date:** Q1 2024 M&A volume (37 deals involving 159 dealerships) was one of the highest on record (and on track to beat 2023 annual volume); Q2 saw a decline in # of stores sold but remained steady in # of deals completed.
- **Forward-looking interest is healthy (and balanced):** over a third (~37%) of owners are looking at buying in 2024; just under half (~44%) indicate willingness to sell in 2024, split equally between "opportunistic" sellers (would sell above asking valuation) and committed sellers (would sell at any "reasonable" valuation).
- **Top line growth goals (not diversification) are driving M&A:** dealers looking to acquire in 2024 cite revenue growth as the most common driver (56% of buyers) at a far higher rate than diversifying brand portfolio (~39%), expanding geographic footprint (~33%) or achieving operational synergies (~39%).
- *Valuation trends evolving:* negotiations are weighting 2023 performance and 2024 YTD performance most heavily in determining transaction valuations.

- We're going to continue to see a very active dealer M&A environment driven by three simple factors:
- Dealers are 1) working harder to 2) make less money and half of them don't have the incentive to hold on to the asset long-term because 3) they have no succession plan.
- The automotive dealer industry is officially a buyer's market, except for some very specific manufacturers and geographies.
- Valuations are down, not because of blue sky multiples, but because the industry is benchmarking 2023 and validating 2023 with 2024 year-to-date. Bye-bye 2021 and 2022 profits when calculating valuation.
- In short: Covid-driven profits are dead. Buyers are sitting on a lot of cash, but unlike the past several years, they are being patient, strategic and far more disciplined about what they're buying and what they're willing to pay.
- We're seeing a very direct correlation between manufacturer performance and acquisition demand.

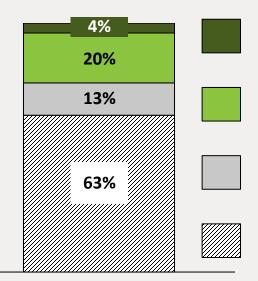


M&A Appetite: Buy/Sell appetite is fairly balanced; acquirers are looking at acquisitions to grow revenue while succession challenges are bringing prospects to market

Dealership Sentiment

Acquiring

Q: Which of the following statements best describes your / your dealership's perspective towards acquiring dealership(s) in 2024?



We plan on acquiring dealership(s) this year, even if valuations exceed our expectations

We would consider the acquisition of dealership(s) for the right price this year

We would only consider acquiring dealership(s) that we feel are substantially undervalued this year

We are not interested in acquiring additional dealerships this year

Dealerships gravitate towards acquisition targets that can **boost topline revenue by 10-15%**

Selling

Q: Which of the following statements best describes your perspective towards selling your dealership(s) in 2024?

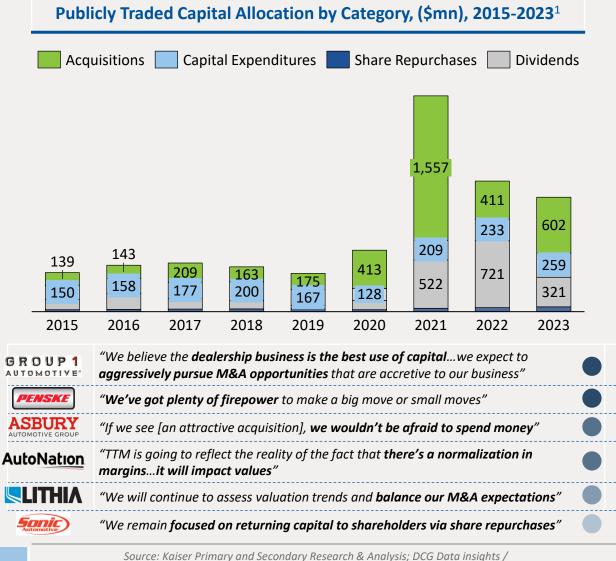
0% 9% 9%	would sell my dealership(s) for an offer ubstantially below my valuation
27%	would sell my dealership(s) for an ffer in the ballpark of my valuation
	would sell my dealership(s) for any ffer that exceeds my valuation
56%	would sell my dealership(s) for an ffer substantially above my valuation
	would not sell my dealership(s) this ear

50% of dealerships who have "real" interest to sell note **lack** of internal succession as primary reason for their interest

Source: Kaiser Associates Q2 2024 Dealership Survey

Ψ.

M&A Activity: Despite some concerns about how to assess dealership valuations in current climate, public dealers remain generally optimistic about opportunities for M&A in 2024





- The first half of 2024 has seen a small number of acquisitions involving **large numbers of franchises** (e.g., Holman's purchase of 25 stores from Leith Automotive). While the volume of stores sold dropped in Q2 vs Q1, transaction volume remained steady.
- Of the 6 public groups, **only Group 1 and Lithia** completed multiple transactions (Sonic, Autonation, and Penske Automotive have yet to complete a deal in the US in 2024).



Source: Kaiser Primary and Secondary Research & Analysis; DCG Data insights / JIQ, SEC Filings, Auto News Buy/Sell Data

M&A Sentiment

Bearish

Bu

OEMs and Supply Chain: While new car prices have hit a plateau, new car supply is growing as production climbs; supply chains have held up well in an unpredictable year

Start of Year Perspective	
Production and inventory levels gradually stabilizing	 Supply chain I year had pote chains held up Houthi o
OEMs are re-evaluating their production plans	relative product • <i>Key Brid</i> the top annually term by of mid-J
Profitability expected to decline from record- highs	New vehicle survey report <u>days sur</u> half of 2024 co is back to pre- levels for deale
Post-pandemic supply chain shifts continue	 High new vehicles listing price for June was just of "fewer but modified

What's Happened Since?

- *Supply chain has dodged bullets:* the first half of the year had potential for significant disruption, but supply chains held up well:
 - Houthi activity in the Red Sea resulted in relatively minor impacts to production; lost production estimated at only ~10k units total
 - Key Bridge collapse: Despite Baltimore's role as the top U.S. port for auto shipments (~850k units annually), supply chains adapted in the short term by using alternative East Coast ports - and as of mid-June, the port is fully reopened
- New vehicle supply continues to trend up: dealers report days supply is up 30-40% at the end of the first half of 2024 compared with 2023 averages. Days supply is back to pre-pandemic levels and above comfortable levels for dealer profitability.
- High new vehicle prices have stabilized: the average listing price for new vehicles in the US at the start of June was just over \$47k – essentially flat YoY; OEM's "fewer but more expensive" strategy is working.

- This is a classic example of where forces can't be good for everyone in the industry at the same time. Supply chains running smoothly is good for OEMs, OK for consumers, and a headache for dealers.
- The supply-chain challenges of the COVID years were bad news for OEMs. But the low supply and high demand drove high, easy profits for dealers. The supplychain crunch created the greatest years of profitability in the retail sector. It was good for the retail business and bad for consumers.
- Now that supply chains are running smoothly and manufacturers are pumping out vehicles, dealer inventories are piling up, particularly with certain manufacturers. It's creating headaches for dealers and more competitive pricing for consumers.
- Once the dust settles and the tug of war is over, we predict inventory levels will look very much like they did in 2019.



Politics and Regulation: While the '24 presidential election remains top of mind, major Supreme Court rulings are likely to reduce agency (especially EPA) influence on the industry

Start of Year Perspective

The impact of the CARS Rule will be felt unevenly across states

CARS Act is more political theater than actionable legislation for 2024

Landscape around EV direct sales will continue to evolve at a state level

Outcome of 2024 election will be most pronounced on EV incentives

What's Happened Since?

- While the election continues to dominate ... : A tight presidential race became more dramatic with Biden's exit in July, creating buzz and uncertainties about the upcoming change in leadership.
- *... Recent Supreme Court decisions may be more impactful on the industry:* The U.S. Supreme Court's ruling in *Loper Bright Enterprises v. Raimondo* spells an end to "Chevron deference" (which for ~40 years instructed judges to defer to agencies (such as the EPA) where there is ambiguity.
- The end of Chevron deference is likely to <u>reduce the</u> <u>ability of the executive branch (</u>i.e., the President) to single-handedly change agency interpretations.
- **CDK cyberattack & FTC compliance:** CDK confirmed that it will handle the FTCs' "Safeguards Rule" (requiring car dealerships to notify the FTC within 30 days of a security breach that discloses the information of > 500 customers); this may signal a "new normal" as data security remains a risk.

- The upcoming election and implications of Supreme Court rulings could have huge implications on the automotive industry. It's possible conservative judges could roll back recent Biden administration pollution standards for vehicles.
- Such moves could start a domino effect of alternative-energy reversals, reducing federal funding for alternative energy infrastructure as well as diminishing tax credits for electric vehicles.
- If the Chevron deference decision results in such a scenario, we're calling the big winner right now: Tesla: Without the incentive of tax credits for EV investments, traditional automakers and other corporations will likely look to purchase carbon credits from the pure-play electric-vehicle manufacturer rather than change the way they do business.



Consumer preferences: While consumer trends happen in years, not quarters, the start of 2024 saw a very public win for consumer support of individual car culture in the U.S.

Start of Year Perspective

Commuting declines since COVID mostly offset by higher non-work mileage

Ridesharing is unlikely to replace vehicle ownership

Preference for light 3 trucks and SUVs continues to increase ...

 ... but EV growth is not growing as fast as once predicted

What's Happened Since?

- High-profile pushback on NYC congestion pricing: The governor of NY delayed New York City's long-planned congestion pricing scheme at the last minute in June based on pushback from tri-state area commuters -
- **Consumer EV adoption continues to stabilize:** GM's second-quarter EV sales (21,930) surpassed its previous record (20,000) as the manufacturer described sales growth as "<u>100%</u> <u>demand driven</u>". While GM has reduced its full year EV production target by ~20% (to ~250k from ~300k), it expressed confidence consumer demand and battery supply chain are aligned for the year.
- How much is too much for a new car? The answer remains to be seen. Prices seem to have peaked and with interest rates poised to come down, purchase financing will become less expensive.

DCG's Retail Automotive Takeaways

- The question remains: will Americans stomach spending an average of over \$47,000 for a new car? We don't think so and believe this opens the market up for disruptors who are willing to deliver lower cost vehicles to the U.S. market.
- Just how powerful is the consumer? Powerful enough to force any administration to figure out how to allow cheaper foreign vehicles into the U.S. (Yes, even a Trump administration.)



Source: Kaiser Primary and Secondary Research & Analysis; DCG Data insights / JIQ ¹ See appendix for Expected Impact Definitions

٠



Macroeconomics: The U.S. economy has avoided recession but rate cuts are unlikely until Q4 (if at all) – industry participants continue to "tread water" waiting on things to change

Start of Year Perspective	What's Happened Since?	DCG's Retail Automotive Takeaways	
U.S. economy showing strong resilience	 Still avoiding recession : The U.S. has successfully avoided recession in the first half of the year; disinflation has continued despite small bumps in April and May. but persistent high rates are throwing a wrench in 	 It's all about interest rates right now, and not just as a driver of consumer demand. 	
Tamed inflation to drive interest rate cuts, with mixed ramifications	 dealers' plans: Expectations for rate-cut timeline have shifted; earliest rate cuts (if any) not expected until September. In the meantime, the elevated rate environment continues to complicate dealership strategy/planning. High rates are the top barrier to maintaining 2023-level profitability (cited as top reason by 77% of dealership owners). Rates are affecting M&A appetite (dealers with cash on hand and/or lower debt service are more likely to acquire; dealers facing pending refinancing may be looking to sell). Marketing budgets remain historically low as dealers anticipate needing cash for financing. 	 Higher interest rates have driven up dealership costs, on carrying inventory, real estate loans and other operational expenses, and these are eating into already thinning margins. That makes Fed meeting dates on July 31, September 18, November 7 and December 18 four of the most important dates for the automotive industry to pay attention to. We expect the Fed to surprise with three interest-rate cuts before year's end. 	
Possible disruptions from geopolitical tensions			
Dealer M&A market is set for activity			





US RETAIL AUTOMOTIVE

2024 Market Outlook Report Mid Year Update

Stay informed and follow us at: https://davecantingroup.com/getmor